

- COTTON
- COCUDAKL
- KAPAS

Kedia Stock & Commodities Research Pvt. Ltd.





Cotton Complex

Commodity	Expiry	Open	High	Low	Close	% Change
COTTONCANDY	28-Mar-24	62420.00	62440.00	61800.00	61980.00	-0.10
COCHDAKI	10 Apr 04	0.700.00	0.745.00	0.715.00	0.721.00	0.15
COCUDAKL	19-Apr-24	2,720.00	2,745.00	2,715.00	2,731.00	0.15
COCUDAKL	20-May-24	2,757.00	2,780.00	2,752.00	2,767.00	0.18
			<u> </u>			
KAPAS	30-Apr-24	1,625.00	1,638.50	1,625.00	1,629.50	0.25

International Rates

Commodity	Price	Open	High	Low	% Chg
US COTTON	94.92	95.16	95.37	94.90	-0.05
ZCE COTTON	15860.00	15845.00	15890.00	15800.00	0.00
ZCE COTTON YARN	20495.00	20495.00	20495.00	20495.00	0.00
USDINR	82.81	82.94	82.81	82.86	0.07


Cotton candy prices experienced a slight decline of -0.1% yesterday, settling at 61980, primarily due to profit booking after earlier gains prompted by the release of this month's 2023/24 U.S. cotton forecasts. The forecasts showed lower production and ending stocks relative to the previous month, with production reduced by 334,000 bales to 12.1 million. Ending stocks are projected at 2.5 million bales, the lowest since 2020/21, with no change in the marketing year average price received by upland producers. Global cotton supply and demand estimates for 2023/24 reflect higher production, consumption, and trade, but lower ending stocks. World production increased by 130,000 bales, mainly due to a significant increase in India's crop. Consumption also rose, led by gains in China and India. However, the Southern India Mills' Association (SIMA) has cautioned textile mills against panic buying, citing recent price hikes. Despite increased capacity utilization and export contracts, concerns about high domestic prices potentially affecting international competitiveness have been raised. From a technical perspective, the market is witnessing long liquidation, with a notable drop in open interest by -5.57% and a decrease in prices by -60 rupees. Currently, cotton candy is finding support at 61700, with a potential downside test towards 61430. On the upside, resistance levels are likely to be encountered at 62340, with a breakout potentially leading to testing the 62710 level. This technical overview suggests a cautious sentiment among traders, who are closely monitoring support and resistance levels amidst profit booking activities and market dynamics influenced by both domestic and global factors.

Disclaimer: http://bit.ly/2ziDavw

kediaadvisory.com











Spot Rates

Commodity	Location	Price	% Chg
29 mm Cotton	राजकोट	29,619.30	0.09
29 mm Cotton	कादी	29,640.05	0

Open Interest Snapshot

Commodity	Expiry	% Change	% Oi Change	Oi Status
COTTONCANDY	28-Mar-24	-0.10	-5.57	Long Liquidation

Technical Chart



SELL COTTONCANDY MAR @ 62000 SL 62300 TGT 61600-61400. MCX

Trading Levels

Commodity	Expiry	Close	R2	R1	PP	\$1	\$2
COTTONCANDY	28-Mar-24	61980.00	62710.00	62340.00	62070.00	61700.00	61430.00


Disclaimer: http://bit.ly/2ziDavw

sony /kadie











Spot Rates

Commodity	Location	Price	% Chg
Cotton Seed Oilcake	आकोला	2,767.25	0.43
Cotton Seed Oilcake	कादी	2,785.40	0.12

Open Interest Snapshot

Commodity	Expiry	% Change	% Oi Change	Oi Status
COCUDAKL	19-Apr-24	0.15	3.61	Fresh Buying
COCUDAKL	20-May-24	0.18	15.57	Fresh Buying

Technical Chart



SELL COCUDAKL APR @ 2760 SL 2800 TGT 2710-2670. NCDEX

Trading Levels


Commodity	Expiry	Close	R2	R1	PP	\$1	\$2
COCUDAKL	19-Apr-24	2,731.00	2760.00	2730.00	2730.00	2715.00	2700.00
COCUDAKL	20-May-24	2,767.00	2794.00	2766.00	2766.00	2752.00	2738.00

Disclaimer: http://bit.ly/2ziDavw











Spot Rates

Commodity	Location	Price	% Chg
Kapas	राजकोट	1,536.30	0.15
Kapas	कादी	1,547.50	0.31

Open Interest Snapshot

Commodity	Expiry	% Change	% Oi Change	Oi Status
KAPAS	30-Apr-24	0.25	0.19	Fresh Buying

Technical Chart



SELL KAPAS APR @ 1635 SL 1655 TGT 1610-1600. NCDEX

Trading Levels


Commodity	Expiry	Close	R2	R1	PP	S 1	\$2
KAPAS	30-Apr-24	1,629.50	1644.00	1637.00	1631.00	1624.00	1618.00

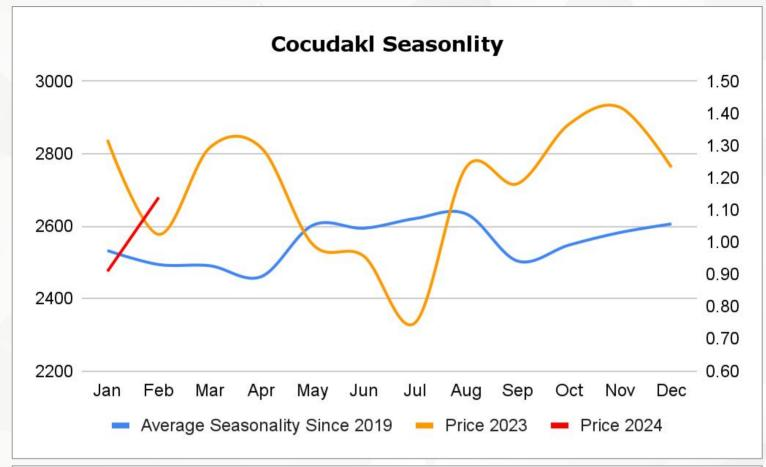
Disclaimer: http://bit.ly/2ziDavw

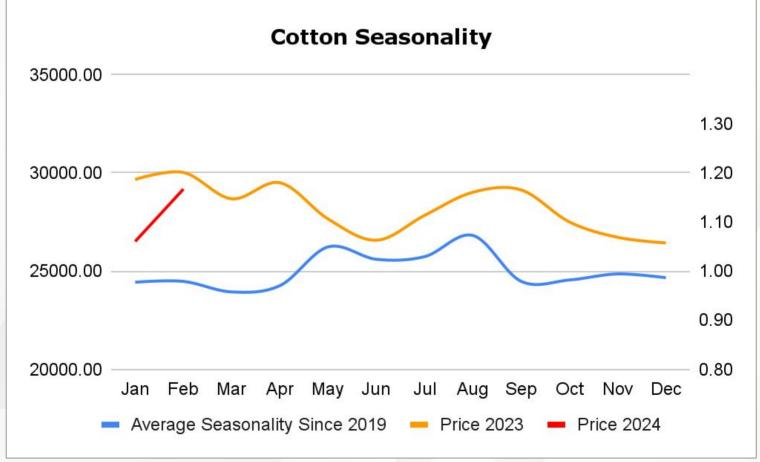













Disclaimer: http://bit.ly/2ziDavw

m @kediaadvisory







This Report is prepared and distributed by Kedia Stocks & Commodities Research Pvt Ltd. Our SEBI REGISTRATION NUMBER - INH000006156. for information purposes only. The recommendations, if any, made herein are expressions of views and/or opinions and should not be deemed or construed to be neither advice for the purpose of purchase or sale through KSCRPL nor any solicitation or offering of any investment /trading opportunity. These information/opinions/ views are not meant to serve as a professional investment guide for the readers. No action is solicited based upon the information provided herein. Recipients of this Report should rely on information/data arising out of their own investigations. Readers are advised to seek independent professional advice and arrive at an informed trading/investment decision before executing any trades or making any investments. This Report has been prepared on the basis of publicly available information, internally developed data and other sources believed by KSCRPL to be reliable. KSCRPL or its directors, employees, affiliates or representatives do not assume any responsibility for or warrant the accuracy, completeness, adequacy and reliability of such information/opinions/ views. While due care has been taken to ensure that the disclosures and opinions given are fair and reasonable, none of the directors, employees, affiliates or representatives of KSCRPL shall be liable for any direct, indirect, special, incidental, consequential, punitive or exemplary damages, including lost profits arising in any way whatsoever from the information/opinions/views contained in this Report. The possession, circulation and/or distribution of this Report may be restricted or regulated in certain jurisdictions by appropriate laws. No action has been or will be taken by KSCRPL in any jurisdiction (other than India), where any action for such purpose (s) is required. Accordingly, this Report shall not be possessed, circulated and/ or distributed in any such country or jurisdiction unless such action is in compliance with all applicable laws and regulations of such country or jurisdiction. KSCRPL requires such a recipient to inform himself about and to observe any restrictions at his own expense, without any liability to KSCRPL. Any dispute arising out of this Report shall be subject to the exclusive jurisdiction of the Courts in India.



KEDIA STOCKS & COMMODITIES RESEARCH PVT LTD

Mumbai, India

SEBI REGISTRATION NUMBER - INHO00006156

For more details, please contact: +91 93234 06035 / 96195 51022

Email: info@kediaadvisory.com

Regd.Off.: 1, 2, 3 & 4, 1st Floor, Tulip Bldg, Flower Valley Complex, Khadakpada Circle, Kalyan-(W), Mumbai-421301